ANNUAL QUALITY ASSURANCE REPORT (AQAR)

for the year

2015 - 2016



INTERNAL QUALITY ASSURANCE CELL (IQAC) TAMIL UNIVERSITY, THANJAVUR – 613 010. TAMIL NADU

The Annual Quality Assurance Report (AQAR) of the IQAC(2015-2016)

	Part – A
1. Details of the Institution	
1.1 Name of the Institution	Tamil University
1.2 Address Line 1	Vahai Valaham
Address Line 2	Trichy Road
City/Town	Thanjavur
State	Tamil Nadu
Pin Code	613 010
Institution e-mail address	tamilunivreg@gmail.com
Contact Nos.	04362 226720
Name of the Head of the Institution:	Dr.G.Bhaskaran
Tel. No. with STD Code:	04362-226720
Mobile:	9688905050
Name of the IQAC Co-ordinator:	Dr. S. RAJAVELU

Mobile:	9/1/	261503			
	2444	201000			
IQAC e-mail address:	Lass	0174	niversity@gmai	1	
-					
1.3 NAAC Track ID (For ex. 1	ИНСО	GN 18879)	TNUNGN1	0137	
1.4 NAAC Executive Commit (For Example EC/32/A&A/			March 31, 2	2007/424	
This EC no. is available in t	he right	corner- bot			
of your institution's Accred	itation (Certificate)			
1.5 Website address:	vww ta	milunivers	sity ac in		
			ily wear		
	nttp://	ww.tamilun	iversity.ac.in/IQ	AC/AOAR201	2 13.pdf
Web-link of the AQAR:					
1.6 Accreditation Details					
			Year of	Validity]
Sl. No. Cycle G	rade	CGPA	Accreditatio n	Period	
1 1 st Cycle I	3++	80.5	2007	2012	-

1.7 Date of Establishment of IQAC :

DD/MM/YYYY

05.08.2010

1.8 AQAR for the year (for example 2010-11)

2015-16

1.9 Details of the previous year's AQAR submitted to NAAC after the latest Assessment and Accreditation by NAAC ((for example AQAR 2010-11submitted to NAAC on 12-10-2011)

i. AQAR

July 30, 2014

1.10 Institutional Status
University State 🗸 Central 🗌 Deemed 🗌 Private 🗌
Affiliated College Yes No 🗸
Constituent College Yes 🗸 No
Autonomous college of UGC Yes 🗸 No
Regulatory Agency approved Institution Yes 🗸 No
(eg. AICTE, BCI, MCI, PCI, NCI)
Type of Institution Co-education 🖌 Men 🗌 Women
Urban Rural 🗸 Tribal
Financial Status Grant-in-aid UGC 2(f) 🗸 UGC 12B 🗸
Grant-in-aid + Self Financing Totally Self-financing
1.11 Type of Faculty/Programme
Arts 🗸 Science 🗸 Commerce 🗸 Law PEI (Phys Edu)
TEI (Edu) \Box Engineering \Box Health Science \Box Management \checkmark
Others (Specify)
1.12 Name of the Affiliating University <i>(for the Colleges)</i> Not Applicable
1.13 Special status conferred by Central/ State Government UGC/CSIR/DST/DBT/ICMR etc
Autonomy by State/Central Govt. / University State

University with Potential for Excellence		UGC-CPE	
DST Star Scheme		UGC-CE	
UGC-Special Assistance Programme		DST-FIST	
UGC-Innovative PG programmes	YES (1)	Any other (Specify)	
UGC-COP Programmes			
2. IQAC Composition and Activit	ies		
2.1 No. of Teachers	8		
2.2 No. of Administrative/Technical staff	1		
2.3 No. of students			
2.4 No. of Management representatives			
2.5 No. of Alumni			
2. 6 No. of any other stakeholder and			
community representatives			
2.7 No. of Employers/ Industrialists			
	r		
2.8 No. of other External Experts	3		
2.9 Total No. of members	12		
2.10 No. of IQAC meetings held :	2		
2.11 No. of meetings with various stakeholde	ers: No. 1	Faculty	
Non-Teaching Staff Students 1	Alumni 1	Others	

2.12 Has IQAC received any funding from UGC during the year? Yes No If yes, mention the amount 2.13 Seminars and Conferences (only quality related) (i) No. of Seminars/Conferences/ Workshops/Symposia organized by the IQAC Total Nos. International National State Institution Level (ii) Themes NAAC Regulations and Preparation of NAAC Report 2.14 Significant Activities and contributions made by IQAC Academic auditing of the Departments Students 'feedback of faculty and Institution Co-ordinated the Seminar on Classical Tamil 2.15 Plan of Action by IQAC/Outcome

The plan of action chalked out by the IQAC in the beginning of the year towards quality

enhancement and the outcome achieved by the end of the year *

	Plan of Action	Achievements
	Refer the minutes of IQAC (2014-2015)	Actions fulfilled and satisfied
L	* Attach the Academic Calendar of t	the year as Annexure.
2.15 W	Vhether the AQAR was placed in s	statutory body Yes 🗸 No
	Management Syn	ndicate Any other body 🗸
	Provide the details of the acti	on taken
	М	inutes of the meeting

Criterion – I <u>1. Curricular Aspects</u>

1.1 Details about Academic Programmes

Level of the Programme	Number of existing Programmes	Number of programmes added during the year	Number of self-financing programmes	Number of value added / Career Oriented programmes
PhD	23			
PG	10			
M.Phil	18			
UG	01			
PG Diploma				
Diploma				
Certificate	01			
Others				
Total	53			
Interdisciplinary				
Innovative				

1.2 (i) Flexibility of the Curriculum: CBCS/Core/Elective option / Open options (ii) Pattern of programmes:

Pattern	Number of programmes
Semester	10
Trimester	
Annual	

1.3 Feedback from stakeholders* (<i>On all aspects</i>)	Alumni	/ Parents	\checkmark	Employers	\checkmark	Students 🗸	
· · · ·	Online	Manual	\checkmark	Co-operating	g scho	ols (for PEI)	

*Please provide an analysis of the feedback in the Annexure

1.4 Whether there is any revision/update of regulation or syllabi, if yes, mention their salient aspects.

Yes. Once three years/When necessary

1.5 Any new Department/Centre introduced during the year. If yes, give details.

Nil

Criterion - II 2. Teaching, Learning and Evaluation

2.1 Total No. of permanent faculty	Total	Asst. Professors	Associate Professors	Professors	Others
I	60	47	01	12	
2.2 No. of permanent facult	w with Ph	D 56			

2.2 No. of permanent faculty with Ph.D.

2.3 No. of Faculty Pos Recruited (R) and Va during the year

ositions acant (V)	Asst. Professors		Asso Profes		Professors		Oth	ners	To	tal
	R	V	R	V	R	V	R	V	R	V
				17		20				37

2.4 No. of Guest and Visiting faculty and Temporary faculty

3	

2.5 Faculty participation in conferences and symposia:

No. of Faculty	International level	National level	State level
Attended	26	98	7
Presented	10	71	2
Resource	1	78	78
Persons	1	70	70

2.6 Innovative processes adopted by the institution in Teaching and Learning:

Students personal counselling Field base teaching Using ICT in teaching. Academic

2.7 Total No. of actual teaching days during this academic year



2.8 Examination/ Evaluation Reforms initiated by

the Institution (for example: Open Book Examination, Bar Coding, Double Valuation, Photocopy, Online Multiple Choice Questions)

2.9 No. of faculty members involved in curriculum 40 45 55 restructuring/revision/syllabus development as member of Board of Study/Faculty/Curriculum Development workshop

2.10 Average percentage of attendance of students

91

2.11 Course/Programme wise

distribution of pass percentage :

Title of the Programme	Total no. of students appeared	Division					
	11	Distinction %	I %	II %	III %	Pass %	
M.A	64	50	50			100	
M.Sc	04		100			100	
M.Phil	424		100			100	
M.Ed.	04		100			100	
B.Ed.	70		100			100	
Diploma							
Certificate							

2.12 How does IQAC Contribute/Monitor/Evaluate the Teaching & Learning processes :

- Insisting that every staff member should use innovative teaching methods like LCD, models etc
- Monitoring the departmental activities by collecting report about student seminars academic activities.
- The students are evaluated through CIA components and Internal Tests seminar and assignments.
- Evaluation of the faculty is done by students through feedback
- Suggesting follow up actions based on the performance of students in exams

2.13 Initiatives undertaken towards faculty development

Faculty / Staff Development Programmes	Number of faculty benefitted
Refresher courses	16
UGC – Faculty Improvement Programme	04
HRD programmes	
Orientation programmes	
Faculty exchange programme	
Staff training conducted by the university	21
Staff training conducted by other institutions	71
Summer / Winter schools, Workshops, etc.	
Others Research Consultancy and Extension activities	13

2.14 Details of Administrative and Technical staff :

Category	Number of Permanent Employees	Number of Vacant Positions	Number of permanent positions filled during the Year	Number of positions filled temporarily
Administrative Staff	190	54	-	
Technical Staff	32	9	-	

Criterion – III

3. Research, Consultancy and Extension

3.1 Initiatives of the IQAC in Sensitizing/Promoting Research Climate in the institution

Staff members are continuously motivated to apply for major and minor projects Providing expert contacts in bringing out publications wherever needed

3.2 Details regarding major projects

	Completed	Ongoing	Sanctioned	Submitted
Number	01	04	01	01
Outlay in Rs. Lakhs		Rs.38,0	0,000/-	

3.3 Details regarding minor projects

	Completed	Ongoing	Sanctioned	Submitted
Number		26		-
Outlay in Rs. Lakhs		Rs.6,6	0,000/-	

3.4 Details on research publications

	International	National	Others
Peer Review Journals	65	25	
Non-Peer Review Journals	05	08	
e-Journals	04	-	
Conference proceedings	25	76	

3.5 Details on Impact factor of publications:

Range

Average

h-index

Nos. in SCOPUS

3.6 Research funds sanctioned and received from various funding agencies, industry and other organisations

Nature of the Project	Duration Year	Name of the funding Agency	Total grant sanctioned	Received
Major projects	2015-16	UGC	Rs.36,00,000/-	Rs.36,00,000/-
Minor Projects		Special Grant	Rs.6,60,000/-	Rs.6,60,000/-
Interdisciplinary Projects				
Industry sponsored				
Projects sponsored by the University/ College				
Students research projects (other than compulsory by the University)				
Any other(Specify)				
Total				

7 3.7 No. of books published i) With ISBN No. Chapters in Edited Books 29 ii) Without ISBN No. 3.8 No. of University Departments receiving funds from DST-FIST UGC-SAP CAS --DBT Scheme/funds DPE --3.9 For colleges CPE DBT Star Scheme Autonomy --**INSPIRE** CE Any Other (specify) ---3.10 Revenue generated through consultancy --International National Level State University College 3.11 No. of conferences organized by the Number 20 16 Institution State Sponsoring UGC Govt agencies State Govt 3.12 No. of faculty served as experts, chairpersons or resource persons 40 Any other 3.13 No. of collaborations International National 3

3.14 No. of linkages created during this year

03

3.15 Total budget for research for current year in lakhs :

UGC,

CICT, INSA, TN GOVT

From F	unding agency	
Total	44.6 lakhs	

From Management of University/College

3.16 No. of patents received this year

Type of Patent		Number
National	Applied	
Inational	Granted	
International	Applied	
	Granted	
Commondialized	Applied	
Commercialised	Granted	

48

3.17 No. of research awards/ recognitions received by faculty and research fellows Of the institute in the year

Total	International	National	State	University	Dist	College
		06				

3.18 No. of faculty from the Institution who are Ph. D. Guides and students registered under them

55	
73	

3.19 No. of Ph.D. awarded by faculty from the Institution

3.20 No. of Research scholars receiving the Fellowships (Newly enrolled + existing ones)

JRF 20 SRI	F 05 Project	t Fellows	a 07 Any other	
3.21 No. of students Participated i	in NSS events:			
	University level	75	State level	75
	National level		International level	
3.22 No. of students participated	in NCC events:			
	University level		State level	
	National level		International level	

3.23 No. of Awards won in NSS:

	University level		State level	
	National level		International level	
3.24 No. of Awards won in NCC	:			
	University level		State level	
	National level		International level	
3.25 No. of Extension activities or	ganized			
University forum 6	College forum	1 <i></i>		
NCC	NSS	2	Any other	1

3.26 Major Activities during the year in the sphere of extension activities and Institutional Social Responsibility

Blood Donation Camp Eye Camp First Aid Programme Disaster Preparedness

Criterion – IV 4. Infrastructure and Learning Resources

4.1 Details of increase in infrastructure facilities:

Facilities	Existing	Newly created	Source of Fund	Total
Campus area	824.93 acres		UGC, Govt. of Tamilnadu	824.93 acres
Class rooms	27 1025 sq.m			27 1025 sq.m
Laboratories	5 (510 sq.m)			5 (510 sq.m)
Seminar Halls	8 2529 sq.m			8 2529 sq.m
No. of important equipments purchased (≥ 1-0 lakh) during the current year. Value of the equipment purchased during the year (Rs. in Lakhs)				
Others				

4.2 Computerization of administration and library

Regular updation and maintenance

4.3 Library services:

	Existing		Newly	added	Total		
	No.	Value	No.	Value	No.	Value	
Text Books	166525	2.9 crore	2057	8 lakhs	1,68,582	2.17 crore	
Reference Books	8807	28 lakhs	530	2.5 lakhs	9337	30.5 lakhs	
e-Books							
Journals	49		6		54		
e-Journals							
Digital Database							
CD & Video	74		54		128		
Others (specify)							

4.4 Technology up gradation (overall)

	Total Computers	Computer Labs	Internet	Browsing Centres	Computer Centres	Office	Depart -ments	Other s
Existing	60	13	4	3	1			
Added								
Total	60							

4.5 Computer, Internet access, training to teachers and students and any other programme for technology upgradation (Networking, e-Governance etc.)

L

INFLIBNET Database utility training programmes Tamil Language teaching for Non-Tamil's through computer using Multimedia Package

4.6 Amount spent on maintenance in lakhs :

i) ICT

- ii) Campus Infrastructure and facilities
- iii) Equipments

iv) Others

12
70
20
177.00 lakhs

Total:

Criterion – V 5. Student Support and Progression

5.1 Contribution of IQAC in enhancing awareness about Student Support Services

Co-curricular and Extra-curricular activities Requesting the authorities for providing student amenities , NET Coaching

5.2 Efforts made by the institution for tracking the progression

Periodical evaluation by conducting weekly test and seminars for students

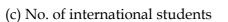
PG

033

UG

070

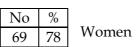
- 5.3 (a) Total Number of students
 - (b) No. of students outside the state





07

No	%	
212	36.12	Men



M.Phil

406

Ph. D.

073

Others

004

	Last Year						Th	is Yeaı	•			
	Gen eral	SC	ST	OBC	Physically Challenged	Total	General	SC	ST	OBC	Physically Challenged	Total
UG	023		077			100		017		053		070
PG	017		019			036	001	014		018		033
M.Phil.	059		103			162	061	142		339		542
Ph.D.	013		038			050	013	039		080		132
Others												

Demand ratio 1:0.75

Dropout % < 2%

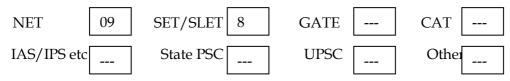
5.4 Details of student support mechanism for coaching for competitive examinations (If any)

For NET/SLET Exam Public Service Examinations

No. of students beneficiaries

160

5.5 No. of students qualified in these examinations



5.6 Details of student counselling and career guidance

No. of students benefitted



5.7 Details of campus placement

	Off Campus		
Number of Organizations Visited	Number of Students Participated	Number of Students Placed	Number of Students Placed
01	203	-	25

5.8 Details of gender sensitization programmes

Seminar/Endowment Speech

5.9 Students Activities

5.9.1 No. of students participated in Sports, Games and other events

State/ University 1	evel 48	National level	International level
No. of students pa	rticipated in c	cultural events	
State/ University l	evel 157	National level	International level
5.9.2 No. of medals / aw	ards won by	students in Sports, Game	es and other events
Sports : State/ University	level 25	National level	International level
Cultural: State/ University	level 15	National level	International level

5.10 Scholarships and Financial Support

Scholarships / Financial Support	Number of students	Amount
Financial support from institution		
Financial support from government	294	36,91125.00
Financial support from other sources	73	50,796.00
Number of students who received International/ National recognitions	88	25,58000.00

5.11 Student organised / initiatives

Fairs	: State/ University level	N	National level		International level
Exhibitio	n: State/ University level	ľ	National level		International level
5.12 No. of social initiatives undertaken by the students					
5.13 Major grievances of students (if any) redressed:					

Criterion – VI

6. Governance, Leadership and Management

6.1 State the Vision and Mission of the institution

Vision: Analysis the contribution of Tamil Culture knowledge, Tamil linguistic of Tamil theories of Tamil language, Translation of rare books of Tamil, Preserve and publish. **Mission:** Advancement of high level learning and culture on Tamil learning,

language, literature and culture

6.2 Does the Institution has a management Information System

Yes

6.3 Quality improvement strategies adopted by the institution for each of the following:

6.3.1 Curriculum Development

Up dation of the curriculum to suit contemporary needs

6.3.2 Teaching and Learning

Use of IT enabled teaching methods & traditional methods Focus on holistic learning and teaching

6.3.3 Examination and Evaluation

Internal assessment Assignment, seminar presentation for assessing students

6.3.4 Research and Development

Collaboration with industries in research work Focus on high level research and publication

6.3.5 Library, ICT and physical infrastructure / instrumentation

Subscription of journals and purchasing books Norms of government

6.3.6 Human Resource Management

Motivational lectures Assessment of performance is undertaken

6.3.7 Faculty and Staff recruitment

State Government norms and UGC Regulations and norms are followed

6.3.8 Industry Interaction / Collaboration

Government norms are strictly followed Good manufacturing practices are adopted

6.3.9 Admission of Students

State level Higher Education norms followed in the admission

6.4 Welfare schemes for

Teaching	Research Development Programmes	
C C	By attending Refresher and Orientation	
	Programmes.	
Non	Office Automation By organising	
teaching	Workshop	
Students	Scholarship	

6.5 Total corpus fund generated

6.6 Whether annual financial audit has been done

Yes	\checkmark	No	

6.7 Whether Academic and Administrative Audit (AAA) has been done?

Audit Type	External		Internal	
	Yes/No	Agency	Yes/No	Authority
Academic	Yes	State		
Administrative	Yes			

6.8 Does the University/ Autonomous College declares results within 30 days?

For UG Programmes



Yes

Yes

For PG Programmes

\checkmark	No	
--------------	----	--

6.9 What efforts are made by the University/ Autonomous College for Examination Reforms?

Norms prescribed by the UGC adhered.

6.10 What efforts are made by the University to promote autonomy in the affiliated/constituent colleges?

6.11 Activities and support from the Alumni Association

Distribution of prizes to the rank holders.

6.12 Activities and support from the Parent – Teacher Association

--

Nil

6.13 Development programmes for support staff

- Computer training programmes
- Administrative training for supporting staff Office Automation

6.14 Initiatives taken by the institution to make the campus eco-friendly

- Environment awareness programme for Green Campus
- Plantation of trees under social forest scheme
- Compost Pit bio degradable wastes

Criterion - VII

7. Innovations and Best Practices

7.1 Innovations introduced during this academic year which have created a positive impact on the

functioning of the institution. Give details.

- Awareness creation on dengue
- Awareness Creation on the cultural history
- Training of reading in palm leaf manuscripts
- 7.2 Provide the Action Taken Report (ATR) based on the plan of action decided upon at the beginning of the year
 - Campus beautification by way of removing the bushes and plantation of trees

7.3 Give two Best Practices of the institution (please see the format in the NAAC Self-study Manuals)

- Meeting of Ph.D students by the Vice Chancellor
- Felicitating social workers from Thanjavur

7.4 Contribution to environmental awareness / protection

- Conduct of Environmental day
- Distribution of prizes to the students who won in drawing competition on environmental awarness

7.5 Whether environmental audit was conducted?

Yes 🗸 No

7.6 Any other relevant information the institution wishes to add. (for example SWOT Analysis)

Nil

8. Plans of institution for next year

- Getting accreditation from NAAC
 - Improving the performance of IQAC

Name S. RATAVELU Kapel

Name Dr. G. BHASKARAN

Signature of the Coordinator, IQAC

Signature of the Chairperson, IQAC